

# Statistical Bulletin on Overweight/ Obese Women in the Southern States of India

Mohammad Sajid Soumya Vinayan Sujit Kumar Mishra

Sponsored by Planning Department Government of Telangana

August 2022



# **COUNCIL FOR SOCIAL DEVELOPMENT**

(A Research institute supported by Indian Council of Social Science Research,
Government of Telangana & Reserve Bank of India)
Southern Regional Centre, Hyderabad

# Introduction

Health is a major concern across the globe, and among them overweight/obesity is one of the leading non-communicable disease which cause multiple morbidities. World Health Organization (WHO) defines adult overweight and obesity as follows: overweight are those adults with a Body Mass Index (BMI) greater than or equal to 25; and obese are those adults whose BMI is greater than or equal to 30. BMI is a simple index of weight-for-height that is commonly used to classify overweight and obesity in adults. It is defined as a person's weight in kilograms divided by the square of his height in meters (kg/m²). BMI is calculated similarly for both sexes and all ages of adults and is hence considered a useful population-level measure of overweight and obesity.

Since 1975, the incidence of obesity has tripled as per the WHO. In the year 2016, among adults, more than 1.9 billion were overweight. Among these, 650 million were obese. In other words, more than one-third of adults (18 years and above) (39%) were overweight and 13% were obese. In fact, overweight and obese individuals live in those countries where this phenomenon killed more people than those who are underweight. Interestingly, in India, the prevalence of overweight and obesity has been increasing at a fast pace than the world average. Incidence of being overweight increased from 8.4% to 15.5% among women between 1998 and 2015; obesity increased to 5.1% from 2.2%. The incidence has been high among adult women and the disparities vary among socio-economicgeographic indicators. In this bulletin, we investigate the incidence of overweight/obese women (aged 15-49 years) in the Southern States of India. We make use of the findings from the National Family Health Survey (NFHS)-5 (2019-2021).2 NFHS defines BMI as the ratio of weight in kilograms to the square of height in meters (kg/m<sup>2</sup>). The analysis excludes pregnant women and women with a birth in the preceding 2 months. We examine the socio-economic and geographic context of obese/overweight women in India in general and Southern States in particular. The performance of 120 districts in South India (depicted in the table below) is also focused on.

<sup>&</sup>lt;sup>1</sup> Luhar, S et al. (2020): "Forecasting the Prevalence of Overweight and Obesity in India to 2040", *PLoS ONE*, 15 (2): e0229438. https://doi.org/10.1371/journal.pone.0229438.

<sup>&</sup>lt;sup>2</sup> For India and other Southern States mentioned in the current bulletin, NFHS report mentions 2019-21, except for the state of Karnataka (2019-20). NFHS-4 refer to 2015-16.

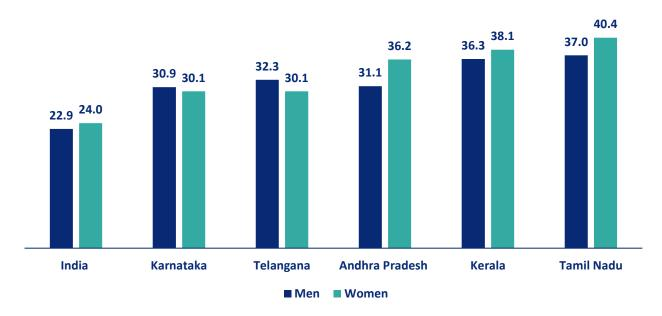
1 Telangana Adilabad, Bhadradri Kothagudem, Hyderabad, Jagtial, Jangaon, Jayashankar Bhupalpally, Jogulamba Gadwal, Kamareddy, Karimnagar, Khammam, Kumuram Bheem Asifabad, Mahabubabad, Mahabubnagar, Mancherial, Medak, Medchal-Malkajgiri, Nagarkurnool, Nalgonda, Nirmal, Nizamabad, Peddapalli, Rajanna Sircilla, Rangareddy, Sangareddy, Siddipet, Suryapet, Vikarabad, Wanaparthy, Warangal Rural, Warangal Urban, Yadadri Bhuvanagiri  2 Karnataka Yadgiri, Raichur, Bidar, Koppal, Kalaburagi (Gulbarga), Dakshina Kannada, Uttara Kannada (Karwar), Udupi, Belagavi (Belgaum), Chikkaballapur, Ballari (Bellary), Vijayapura (Bijapur), Kolar, Bagalkote, Haveri, Tumakuru (Tumkur), Shivamogga (Shimoga), Chamarajanagar, Gadag, Bangalore Rural, Chikkamagaluru (Chikmagalur), Dharwad, Kodagu, Hassan, Mysuru (Mysore), Ramanagara, Chitradurga, Davangere, Mandya, Bengaluru  3 Andhra Ananthapuramu, Chittoor, East Godavari, Guntur, Krishna, Kurnool, Prakasam, Srikakulam, Sri Potti Sriramulu Nellore, Visakhapatnam, Vizianagaram, West Godavari, YSR  4 Kerala Wayanad, Kasargod, Kozhikode, Kannur, Palakkad Idukki, Malappuram, Ernakulam, Kottayam, Alappuzha, Thrissur, Kollam, Pathanamthitta, Thiruvananthapuram  5 Tamil Nadu Ariyalur, Chennai, Coimbatore, Cuddalore, Dharmapuri, Dindigul, Erode, Kancheepuram, Kanniyakumari, Karur, Krishnagiri, Madurai, Nagapattinam, Namakkal, Perambalur, Pudukkottai, Ramanathapuram, Salem, Sivaganga, Thanjavur, The Nilgiris, Theni, Tiruvallur, Tiruvarur Thoothukudi, Tiruchirappalli, Tirunelveli, Tirupenr, Tiruvannamalai, Vellore, Viluppuram, Virudhunagar		1		1
Jangaon, Jayashankar Bhupalpally, Jogulamba Gadwal, Kamareddy, Karimnagar, Khammam, Kumuram Bheem Asifabad, Mahabubabad, Mahabubnagar, Mancherial, Medak, Medchal-Malkajgiri, Nagarkurnool, Nalgonda, Nirmal, Nizamabad, Peddapalli, Rajanna Sircilla, Rangareddy, Sangareddy, Siddipet, Suryapet, Vikarabad, Wanaparthy, Warangal Rural, Warangal Urban, Yadadri Bhuvanagiri  2 Karnataka Yadgiri, Raichur, Bidar, Koppal, Kalaburagi (Gulbarga), Dakshina Kannada, Uttara Kannada (Karwar), Udupi, Belagavi (Belgaum), Chikkaballapur, Ballari (Bellary), Vijayapura (Bjiapur), Kolar, Bagalkote, Haveri, Tumakuru (Tumkur), Shivamogga (Shimoga), Chamarajanagar, Gadag, Bangalore Rural, Chikkamagaluru (Chikmagalur), Dharwad, Kodagu, Hassan, Mysuru (Mysore), Ramanagara, Chitradurga, Davangere, Mandya, Bengaluru  3 Andhra Ananthapuramu, Chittoor, East Godavari, Guntur, Krishna, Pradesh Kurnool, Prakasam, Srikakulam, Sri Potti Sriramulu Nellore, Visakhapatnam, Vizianagaram, West Godavari, YSR  4 Kerala Wayanad, Kasargod, Kozhikode, Kannur, Palakkad Idukki, Malappuram, Ernakulam, Kottayam, Alappuzha, Thrissur, Kollam, Pathanamthitta, Thiruvananthapuram  5 Tamil Nadu Ariyalur, Chennai, Coimbatore, Cuddalore, Dharmapuri, Dindigul, Erode, Kancheepuram, Kanniyakumari, Karur, Krishnagiri, Madurai, Nagapattinam, Namakkal, Perambalur, Pudukkottai, Ramanathapuram, Salem, Sivaganga, Thanjavur, The Nilgiris, Theni, Tiruvallur, Tiruvarur Thoothukudi, Tiruchirappalli, Tirunelveli, Tiruparur, Tiruvannamalai, Vellore, Viluppuram, Virudhunagar	S.No.	Name of the States	Name of the Districts	Number of Districts
Dakshina Kannada, Uttara Kannada (Karwar), Udupi, Belagavi (Belgaum), Chikkaballapur, Ballari (Bellary), Vijayapura (Bijapur), Kolar, Bagalkote, Haveri, Tumakuru (Tumkur), Shivamogga (Shimoga), Chamarajanagar, Gadag, Bangalore Rural, Chikkamagaluru (Chikmagalur), Dharwad, Kodagu, Hassan, Mysuru (Mysore), Ramanagara, Chitradurga, Davangere, Mandya, Bengaluru  3 Andhra Ananthapuramu, Chittoor, East Godavari, Guntur, Krishna, Pradesh Kurnool, Prakasam, Srikakulam, Sri Potti Sriramulu Nellore, Visakhapatnam, Vizianagaram, West Godavari, YSR  4 Kerala Wayanad, Kasargod, Kozhikode, Kannur, Palakkad Idukki, Malappuram, Ernakulam, Kottayam, Alappuzha, Thrissur, Kollam, Pathanamthitta, Thiruvananthapuram  5 Tamil Nadu Ariyalur, Chennai, Coimbatore, Cuddalore, Dharmapuri, Dindigul, Erode, Kancheepuram, Kanniyakumari, Karur, Krishnagiri, Madurai, Nagapattinam, Namakkal, Perambalur, Pudukkottai, Ramanathapuram, Salem, Sivaganga, Thanjavur, The Nilgiris, Theni, Tiruvallur, Tiruvarur Thoothukudi, Tiruchirappalli, Tirunelveli, Tiruppur, Tiruvannamalai, Vellore, Viluppuram, Virudhunagar	1	Telangana	Jangaon, Jayashankar Bhupalpally, Jogulamba Gadwal, Kamareddy, Karimnagar, Khammam, Kumuram Bheem Asifabad, Mahabubabad, Mahabubnagar, Mancherial, Medak, Medchal-Malkajgiri, Nagarkurnool, Nalgonda, Nirmal, Nizamabad, Peddapalli, Rajanna Sircilla, Rangareddy, Sangareddy, Siddipet, Suryapet, Vikarabad, Wanaparthy, Warangal Rural, Warangal Urban, Yadadri	31
Pradesh Kurnool, Prakasam, Srikakulam, Sri Potti Sriramulu Nellore, Visakhapatnam, Vizianagaram, West Godavari, YSR  4 Kerala Wayanad, Kasargod, Kozhikode, Kannur, Palakkad Idukki, Malappuram, Ernakulam, Kottayam, Alappuzha, Thrissur, Kollam, Pathanamthitta, Thiruvananthapuram  5 Tamil Nadu Ariyalur, Chennai, Coimbatore, Cuddalore, Dharmapuri, Dindigul, Erode, Kancheepuram, Kanniyakumari, Karur, Krishnagiri, Madurai, Nagapattinam, Namakkal, Perambalur, Pudukkottai, Ramanathapuram, Salem, Sivaganga, Thanjavur, The Nilgiris, Theni, Tiruvallur, Tiruvarur Thoothukudi, Tiruchirappalli, Tirunelveli, Tiruppur, Tiruvannamalai, Vellore, Viluppuram, Virudhunagar	2	Karnataka	Dakshina Kannada, Uttara Kannada (Karwar), Udupi, Belagavi (Belgaum), Chikkaballapur, Ballari (Bellary), Vijayapura (Bijapur), Kolar, Bagalkote, Haveri, Tumakuru (Tumkur), Shivamogga (Shimoga), Chamarajanagar, Gadag, Bangalore Rural, Chikkamagaluru (Chikmagalur), Dharwad, Kodagu, Hassan, Mysuru (Mysore), Ramanagara,	30
Malappuram, Ernakulam, Kottayam, Alappuzha, Thrissur, Kollam, Pathanamthitta, Thiruvananthapuram  5 Tamil Nadu Ariyalur, Chennai, Coimbatore, Cuddalore, Dharmapuri, Dindigul, Erode, Kancheepuram, Kanniyakumari, Karur, Krishnagiri, Madurai, Nagapattinam, Namakkal, Perambalur, Pudukkottai, Ramanathapuram, Salem, Sivaganga, Thanjavur, The Nilgiris, Theni, Tiruvallur, Tiruvarur Thoothukudi, Tiruchirappalli, Tirunelveli, Tiruppur, Tiruvannamalai, Vellore, Viluppuram, Virudhunagar	3		Kurnool, Prakasam, Srikakulam, Sri Potti Sriramulu Nellore,	13
Dindigul, Erode, Kancheepuram, Kanniyakumari, Karur, Krishnagiri, Madurai, Nagapattinam, Namakkal, Perambalur, Pudukkottai, Ramanathapuram, Salem, Sivaganga, Thanjavur, The Nilgiris, Theni, Tiruvallur, Tiruvarur Thoothukudi, Tiruchirappalli, Tirunelveli, Tiruppur, Tiruvannamalai, Vellore, Viluppuram, Virudhunagar	4	Kerala	Malappuram, Ernakulam, Kottayam, Alappuzha, Thrissur,	14
T. I.	5	Tamil Nadu	Dindigul, Erode, Kancheepuram, Kanniyakumari, Karur, Krishnagiri, Madurai, Nagapattinam, Namakkal, Perambalur, Pudukkottai, Ramanathapuram, Salem, Sivaganga, Thanjavur, The Nilgiris, Theni, Tiruvallur, Tiruvarur Thoothukudi, Tiruchirappalli, Tirunelveli, Tiruppur, Tiruvannamalai, Vellore, Viluppuram,	32
lotal 170			Total	120

# Weight of Being Overweight/Obese – Incidence among Women

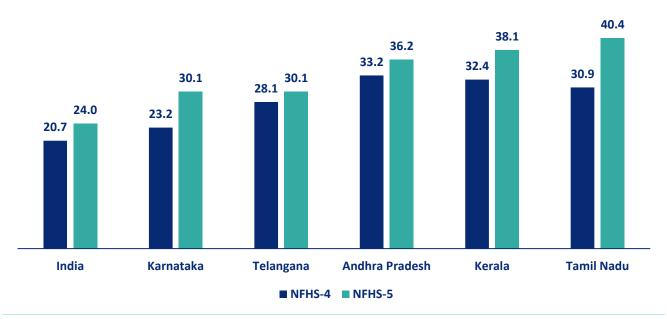
The incidence of being overweight/obese is more among women than men in the age group of 15-49 years. At the national level, around one-fourth of women are overweight/obese (women 24%), marginally higher than men (22.9%). In the states of Andhra Pradesh, Kerala and Tamil Nadu too, one can observe that the incidence was higher among women than men. In Karnataka and Telangana, the incidence is marginally lower among women in comparison with men. The levels were also higher than the national average in all the Southern States for both men and women. This is a cause of concern.

A comparison of data on incidence of overweight/obesity among women between NFHS-4 and 5 reveals interesting facts. At national level, it increased by 3.3% and similar pattern can be found across Southern States as well. In Tamil Nadu, the increase is highest (by 9.5%), closely followed by Karnataka and Kerala (an increase of 6.9% and 5.7% respectively) whereas it is least in Telangana (by 2%).

### Incidence of Overweight/Obesity among Adults in India & Southern States



# Incidence of Overweight/Obese Women in NFHS-4 and NFHS-5



**Source:** NFHS-4 and NFHS-5

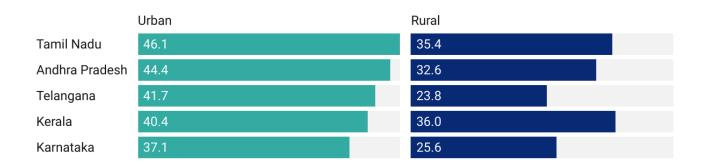
In the following sections, we delve deeper into the different aspects of the incidence of overweight/obesity among women. The different axes of categorisation based on location (rural/urban), social (religion/caste/tribe) and wealth (based on five quintiles) are discussed at national and state level for South India.



# More of an Urban Phenomenon

Southern States represent high levels of overweight/obesity among urban women, much higher than the national level. The prevalence among rural areas is also quite higher than national, with around one-fourth of women reporting to be overweight/obese in Karnataka and Telangana, while it is one-third or more in the rest of the south Indian states.





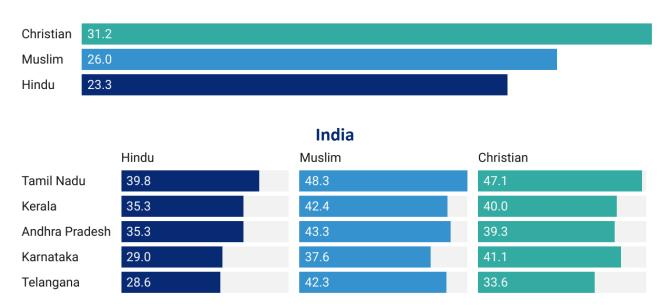
# Socio – Religious Angle

Social category wise prevalence of overweight/obesity among women indicates higher incidence among Others (29.6%) followed by Other Backward Classes (24.6%), Scheduled Caste (21.6%) and Scheduled Tribe (12.6%) at all India level. Similar pattern may be observed among Southern States too.



	Scheduled Caste	Scheduled Tribe	Other Backward Class	Others
Tamil Nadu	36.1	30.2	42.6	42.4
Kerala	33.9	20.4	38.6	39.9
Andhra Pradesh	33.3	22.0	34.6	45.9
Karnataka	26.8	25.1	31.5	34.2
Telangana	28.3	23.0	30.2	41.2

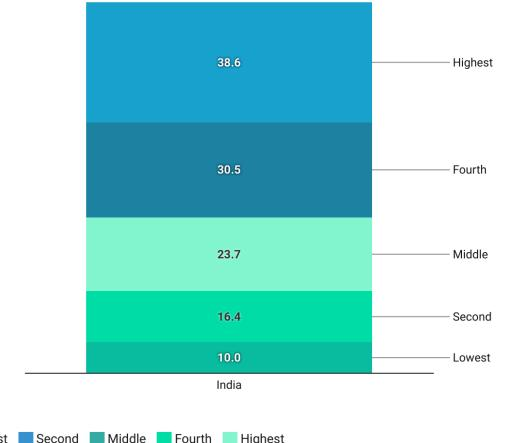
Religion wise data indicates that at national level, the prevalence of overweight/obesity is high among Christians (31.2%). Even among Muslims and Hindu women, the prevalence is more than or around one-fourth. In Southern States , however, the prevalence is more among Muslims in Tamil Nadu, Andhra Pradesh, Kerala and Telangana.





# From the Highest Wealth Category

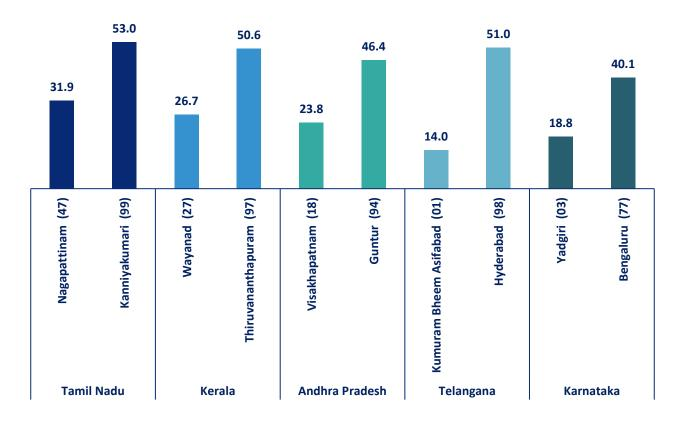
Wealth index categorization shows very interesting facts – the prevalence is more among the highest wealth category (38.6%) closely followed by fourth (30.5%) and middle (23.7%) groups. In Southern States , the incidence is alarmingly high (nearly or more than half of the women), and is highest in the states of Tamil Nadu, Andhra Pradesh and Telangana.





# Prevalence in Districts - South India Level

The ranking of districts based on prevalence of overweight/obesity (higher the value of rank, lower the performance i.e., high prevalence of overweight/obesity) indicate that the bottom most districts of Tamil Nadu (Kanniyakumari – 99), Telangana (Hyderabad – 98), Kerala (Thiruvananthapuram – 97) and Andhra Pradesh (Guntur – 94) are among the bottom most districts of South India. Interestingly, the top district of Telangana with lowest prevalence of overweight/obesity among women (Kumuram Bheem Asifabad) is also the top district within South India. The evidence from the districts also indicate huge disparities – such as the top district in Telangana fares much better (less than half the prevalence) than the top district of Tamil Nadu (31.9%). This is a cause of concern.



Source: NFHS-5

Note: 120 Districts are categorised into 99 ranks as some districts have similar values

# **Ranking of Districts (in Southern States)**

S.No.	State Name	District Name	Women who are Overweight/obese (BMI≥25.0 kg/m²) (%)	Rank
1	Telangana	Kumuram Bheem Asifabad	14.0	1
2	Telangana	Adilabad	15.7	2
3	Karnataka	Yadgiri	18.8	3
4	Karnataka	Raichur	19.9	4
5	Karnataka	Bidar	20.8	5
6	Telangana	Kamareddy	21.0	6
7	Karnataka	Kalaburagi (Gulbarga)	21.8	7
8	Telangana	Jogulamba Gadwal	21.9	8
9	Karnataka	Koppal	21.9	8
10	Karnataka	Dakshina Kannada	22.2	9
11	Telangana	Jayashankar Bhupalpally	22.4	10
12	Telangana	Nirmal	22.5	11
13	Karnataka	Uttara Kannada	22.6	12
14	Telangana	Nagarkurnool	22.8	13
15	Karnataka	Udupi	22.9	14
16	Telangana	Medak	23.3	15
17	Telangana	Wanaparthy	23.5	16
18	Telangana	Mahabubabad	23.7	17
19	Telangana	Rajanna Sircilla	23.8	18
20	Karnataka	Belagavi (Belgaum)	23.8	18
21	Andhra Pradesh	Visakhapatnam	23.8	18
22	Telangana	Mahabubnagar	24.0	19
23	Telangana	Jangaon	24.1	20
24	Telangana	Mancherial	24.6	21
25	Telangana	Yadadri Bhuvanagiri	24.6	21

26       Telangana       Vikarabad       25.7       2.7         27       Telangana       Jagtial       26.0       2.3         28       Telangana       Peddapalli       26.1       2.4         29       Telangana       Warangal Rural       26.4       2.9         30       Karnataka       Chikkaballapur       26.6       2.0         31       Kerala       Wayanad       26.7       2.7         32       Telangana       Siddipet       26.8       2.0         33       Andhra Pradesh       Srikakulam       27.2       2.9         34       Karnataka       Ballari (Bellary)       27.3       3.0         35       Karnataka       Vijayapura (Bijapur)       27.4       3.3         36       Telangana       Nizamabad       27.5       3.3         37       Karnataka       Kolar       27.9       3.3         38       Kerala       Kasargod       28.4       3.4         39       Telangana       Nalgonda       28.5       3.9         40       Komataka       Parallata       28.6       28.6	S.No.
28       Telangana       Peddapalli       26.1       24         29       Telangana       Warangal Rural       26.4       25         30       Karnataka       Chikkaballapur       26.6       26         31       Kerala       Wayanad       26.7       27         32       Telangana       Siddipet       26.8       26         33       Andhra Pradesh       Srikakulam       27.2       29         34       Karnataka       Ballari (Bellary)       27.3       36         35       Karnataka       Vijayapura (Bijapur)       27.4       33         36       Telangana       Nizamabad       27.5       33         37       Karnataka       Kolar       27.9       33         38       Kerala       Kasargod       28.4       34         39       Telangana       Nalgonda       28.5       33	26 Te
29       Telangana       Warangal Rural       26.4       29         30       Karnataka       Chikkaballapur       26.6       20         31       Kerala       Wayanad       26.7       22         32       Telangana       Siddipet       26.8       26         33       Andhra Pradesh       Srikakulam       27.2       29         34       Karnataka       Ballari (Bellary)       27.3       30         35       Karnataka       Vijayapura (Bijapur)       27.4       33         36       Telangana       Nizamabad       27.5       33         37       Karnataka       Kolar       27.9       33         38       Kerala       Kasargod       28.4       34         39       Telangana       Nalgonda       28.5       31	27 Te
30       Karnataka       Chikkaballapur       26.6       26         31       Kerala       Wayanad       26.7       27         32       Telangana       Siddipet       26.8       28         33       Andhra Pradesh       Srikakulam       27.2       29         34       Karnataka       Ballari (Bellary)       27.3       30         35       Karnataka       Vijayapura (Bijapur)       27.4       33         36       Telangana       Nizamabad       27.5       33         37       Karnataka       Kolar       27.9       33         38       Kerala       Kasargod       28.4       34         39       Telangana       Nalgonda       28.5       38	28 Te
31       Kerala       Wayanad       26.7       27         32       Telangana       Siddipet       26.8       28         33       Andhra Pradesh       Srikakulam       27.2       29         34       Karnataka       Ballari (Bellary)       27.3       36         35       Karnataka       Vijayapura (Bijapur)       27.4       33         36       Telangana       Nizamabad       27.5       33         37       Karnataka       Kolar       27.9       33         38       Kerala       Kasargod       28.4       34         39       Telangana       Nalgonda       28.5       35	29 Te
32       Telangana       Siddipet       26.8       28         33       Andhra Pradesh       Srikakulam       27.2       29         34       Karnataka       Ballari (Bellary)       27.3       36         35       Karnataka       Vijayapura (Bijapur)       27.4       33         36       Telangana       Nizamabad       27.5       33         37       Karnataka       Kolar       27.9       33         38       Kerala       Kasargod       28.4       34         39       Telangana       Nalgonda       28.5       39	30 Ka
33       Andhra Pradesh       Srikakulam       27.2       29         34       Karnataka       Ballari (Bellary)       27.3       30         35       Karnataka       Vijayapura (Bijapur)       27.4       33         36       Telangana       Nizamabad       27.5       33         37       Karnataka       Kolar       27.9       33         38       Kerala       Kasargod       28.4       34         39       Telangana       Nalgonda       28.5       39	31 Ke
34 Karnataka Ballari (Bellary) 27.3 36 35 Karnataka Vijayapura (Bijapur) 27.4 37 36 Telangana Nizamabad 27.5 37 37 Karnataka Kolar 27.9 37 38 Kerala Kasargod 28.4 34 39 Telangana Nalgonda 28.5 39	32 Te
35 Karnataka Vijayapura (Bijapur) 27.4 33 36 Telangana Nizamabad 27.5 33 37 Karnataka Kolar 27.9 33 38 Kerala Kasargod 28.4 34 39 Telangana Nalgonda 28.5 39	33 An
36       Telangana       Nizamabad       27.5       33         37       Karnataka       Kolar       27.9       33         38       Kerala       Kasargod       28.4       34         39       Telangana       Nalgonda       28.5       39	34 Ka
37       Karnataka       Kolar       27.9       33         38       Kerala       Kasargod       28.4       34         39       Telangana       Nalgonda       28.5       35	35 Ka
38 Kerala Kasargod 28.4 34 39 Telangana Nalgonda 28.5 31	36 Te
39 Telangana Nalgonda 28.5 39	37 Ka
	38 Ke
40 Kawastalia Basalliata	39 Te
40 Karnataka Bagalkote 28.6 30	40 Kai
41 Telangana Karimnagar 28.8 3	41 Te
42 Andhra Pradesh Vizianagaram 28.8 3	42 An
43 Andhra Pradesh Kurnool 29.0 38	43 An
44 Karnataka Haveri 29.1 39	44 Ka
45 Andhra Pradesh Ananthapuramu 29.3 40	45 An
46 Telangana Sangareddy 29.4 4:	46 Te
47 Karnataka Shivamogga (Shimoga) 30.3 42	47 Ka
48 Karnataka Tumakuru (Tumkur) 30.4 43	48 Ka
49 Karnataka Chamarajanagar 30.6 44	49 Ka
50 Karnataka Gadag 30.6 44	50 Ka
51 Kerala Kozhikode 30.7 49	51 Ke
52 Telangana Bhadradri Kothagudem 31.0 40	52 Te

S.No.	State Name	District Name	Women who are Overweight/obese (BMI≥25.0 kg/m²) (%)	Rank
53	Tamil Nadu	Nagapattinam	31.9	47
54	Telangana	Warangal Urban	32.0	48
55	Tamil Nadu	Pudukkottai	32.0	48
56	Kerala	Kannur	32.4	49
57	Kerala	Palakkad	32.9	50
58	Tamil Nadu	Perambalur	32.9	50
59	Karnataka	Bangalore Rural	33.2	51
60	Karnataka	Chikkamagaluru (Chikmagalur)	33.2	51
61	Tamil Nadu	Ariyalur	33.3	52
62	Andhra Pradesh	Chittoor	33.4	53
63	Tamil Nadu	Dharmapuri	33.4	53
64	Tamil Nadu	Sivaganga	33.4	53
65	Tamil Nadu	Tiruchirappalli	33.5	54
66	Karnataka	Dharwad	33.8	55
67	Telangana	Suryapet	33.9	56
68	Andhra Pradesh	YSR	33.9	56
69	Tamil Nadu	Ramanathapuram	34.1	57
70	Tamil Nadu	Krishnagiri	34.5	58
71	Karnataka	Kodagu	34.7	59
72	Tamil Nadu	Karur	34.7	59
73	Tamil Nadu	Cuddalore	35.1	60
74	Telangana	Khammam	36.1	61
75	Karnataka	Hassan	36.1	61
76	Kerala	Idukki	36.3	62
77	Karnataka	Mysuru (Mysore)	36.4	63
78	Karnataka	Ramanagara	36.5	64
79	Kerala	Malappuram	36.6	65

S.No.	State Name	District Name	Women who are Overweight/obese (BMI≥25.0 kg/m²) (%)	Rank
80	Tamil Nadu	Viluppuram	37.0	66
81	Tamil Nadu	Erode	37.1	67
82	Tamil Nadu	Tiruvarur	37.2	68
83	Karnataka	Chitradurga	37.4	69
84	Tamil Nadu	Virudhunagar	37.4	69
85	Tamil Nadu	Tiruvannamalai	37.8	70
86	Karnataka	Davangere	38.1	71
87	Tamil Nadu	Dindigul	38.5	72
88	Karnataka	Mandya	38.7	73
89	Andhra Pradesh	Prakasam	39.5	74
90	Andhra Pradesh	Sri Potti Sriramulu Nellore	39.5	74
91	Tamil Nadu	The Nilgiris	39.5	74
92	Kerala	Ernakulam	39.6	75
93	Kerala	Kottayam	39.8	76
94	Karnataka	Bengaluru	40.1	77
95	Tamil Nadu	Tirunelveli	40.2	78
96	Tamil Nadu	Salem	40.3	79
97	Telangana	Rangareddy	40.6	80
98	Andhra Pradesh	Krishna	40.6	80
99	Tamil Nadu	Madurai	40.8	81
100	Telangana	Medchal-Malkajgiri	41.8	82
101	Kerala	Alappuzha	41.9	83
102	Tamil Nadu	Chennai	41.9	83
103	Kerala	Thrissur	42.8	84
104	Tamil Nadu	Thanjavur	42.8	84
105	Tamil Nadu	Namakkal	43.2	85
106	Tamil Nadu	Thoothukudi	43.4	86

S.No.	State Name	District Name	Women who are Overweight/obese (BMI≥25.0 kg/m²) (%)	Rank
107	Kerala	Kollam	43.5	87
108	Kerala	Pathanamthitta	43.8	88
109	Andhra Pradesh	East Godavari	44.4	89
110	Tamil Nadu	Tiruppur	45.0	90
111	Tamil Nadu	Theni	45.2	91
112	Andhra Pradesh	West Godavari	45.3	92
113	Tamil Nadu	Vellore	45.4	93
114	Andhra Pradesh	Guntur	46.4	94
115	Tamil Nadu	Kancheepuram	46.4	94
116	Tamil Nadu	Tiruvallur	48.6	95
117	Tamil Nadu	Coimbatore	50.0	96
118	Kerala	Thiruvananthapuram	50.6	97
119	Telangana	Hyderabad	51.0	98
120	Tamil Nadu	Kanniyakumari	53.0	99

# **About the Authors**

### **Mohammad Sajid**

Research Associate at Council for Social Development, Hyderabad

Email: sajidazmicsd@gmail.com

# Soumya Vinayan

Assistant Professor at Council for Social Development, Hyderabad

Email: <a href="mailto:soumyavinayan@gmail.com">soumyavinayan@gmail.com</a>

## **Sujit Kumar Mishra**

Professor and Regional Director (In-charge) at Council for Social Development, Hyderabad

Email: sujitkumar72@gmail.com

